

#SPSCreatesAchievers

Gifted & Advanced Instruction Update

November 9, 2023

Suffolk Public Schools



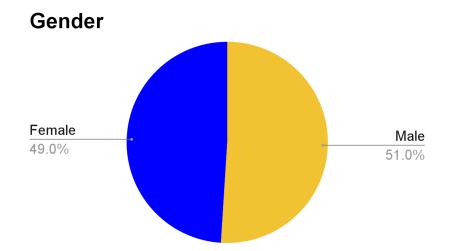
2nd Grade Screening 2022-2023

- Second grade students screened 989
- During 2022-2023 SY
 - **150 found eligible**
 - 62% Male; 38% Female
 - 60% White; 4% Asian; 36% Underrepresented Minorities (Black, Hispanic, Native American, 2 or more Races)

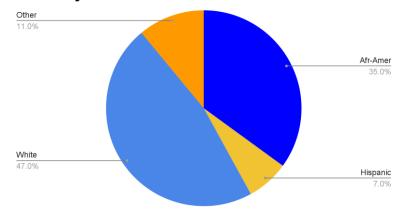


Suffolk Public Schools

Gifted Student Demographics 2022-2023







#SPSCre

Suffolk Public Schools

+

Governor's School for the Arts

2022-2023 School Year:

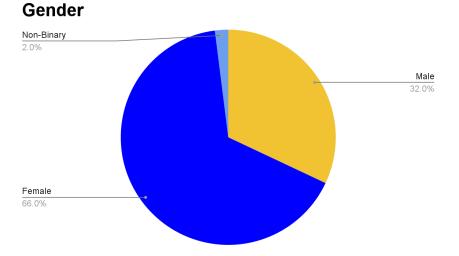
- 8 King's Fork High School
- 3 Lakeland High School
- 25 Nansemond River High School

36 Division

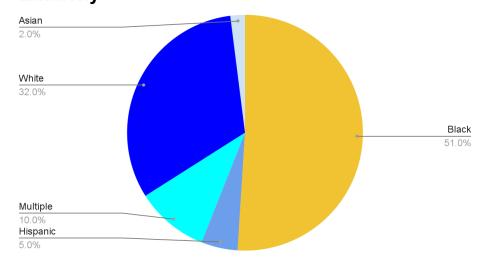
2023-2024 School Year:

- 12 King's Fork High School
- 4 Lakeland High School
- 25 Nansemond River High School
- 41 Division

Governor's School for the Arts Demographics



Ethnicity



International Baccalaureate


- 2022-2023 School Year:
 - 37 Pre-Diploma Students (Grade 9 & 10)
 - 44 Diploma Students (Grades 11 & 12)
 - 19 Seniors
 - Diploma Awards (37%) (7/19)
- 2023-2024 School Year:
 - 43 Pre-Diploma Students (9 & 10)
 - 33 Diploma Students (Grades 11 & 12)
 - 16 Seniors



International Baccalaureate

- 2022-2023 School Year:
 - o 17 Freshmen
 - o 20 Sophomores
 - 25 Juniors
 - o 19 Seniors
 - **Total IB Students 81**
- 2023-2024 School Year:
 - o 25 Freshmen
 - 18 Sophomores
 - 17 Juniors
 - 16 Seniors

Total IB Students 76



Project Lead the Way Engineering

2022-2023 School Year:

- 24 Freshmen
- 20 Sophomores
- 20 Juniors
- 17 Seniors

Total 81 Students

2023-2024 School Year:

- 24 Freshmen
- 23 Sophomores
- 20 Juniors
- 20 Seniors

Total 87 students



Project Lead the Way Biomedical Sciences

2022-2023 School Year:

- 20 Freshmen
- 17 Sophomores
- 9 Juniors
- 11 Seniors

Total 57 Students

2023-2024 School Year:

- 20 Freshmen
- 15 Sophomores
- 15 Juniors
- 9 Seniors

Total 59 Students





2022-2023 School Year:

- 14 Music Technology
- 11 Vocal Music
- 9 Instrumental

Total 34 Students

2023-2024 School Year:

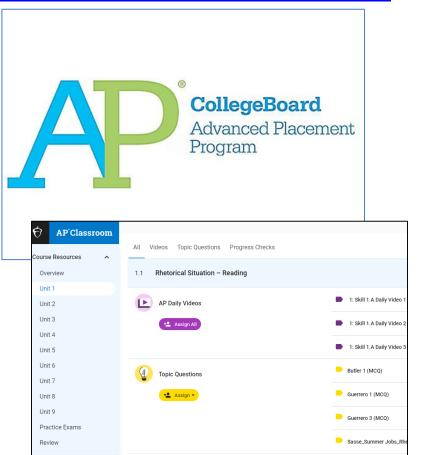
- 15 Vocal Music
- 10 Music Technology
- 8 Theatre Performance
- 6 Instrumental Music
- 4 Technical Theatre
- 3 Film/TV

Total 46 Students



Advanced Placement

- 2022-2023 School Year:
 - 95 King's Fork High School
 - 102 Lakeland High School
 - 229 Nansemond River High School
 - o 426 Division
- 2023-2024 School Year:
 - 106 King's Fork High School
 - 104 Lakeland High School
 - 260 Nansemond River High School
 - 470 Division

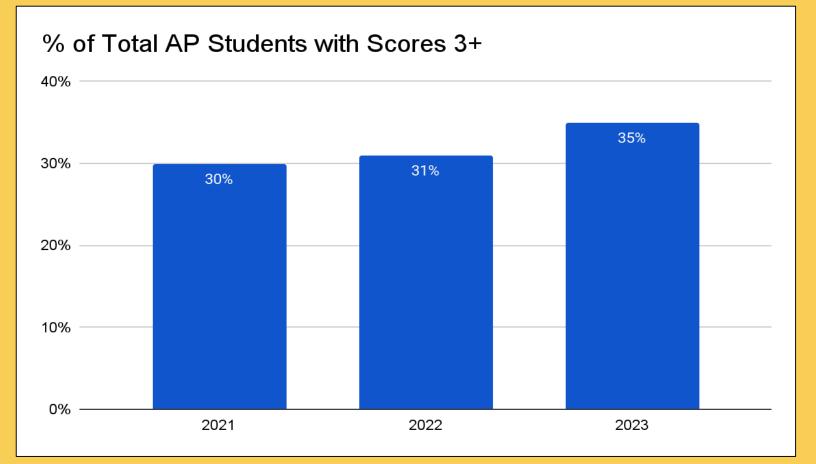


Advanced Placement Exams 2023

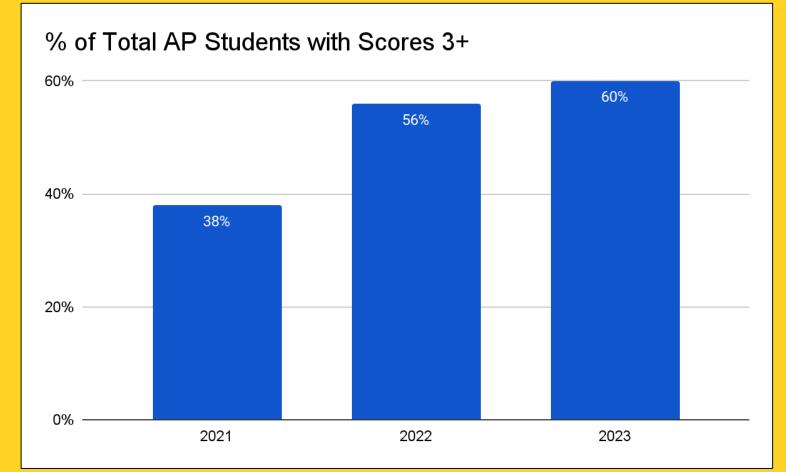
School	Students Enrolled in AP Classes	AP Exams Taken
King's Fork High School	95	36
Lakeland High School	102	68
Nansemond River High School	229	159
Division	426	263

62% of students took the exam; 42% earned 3 or higher

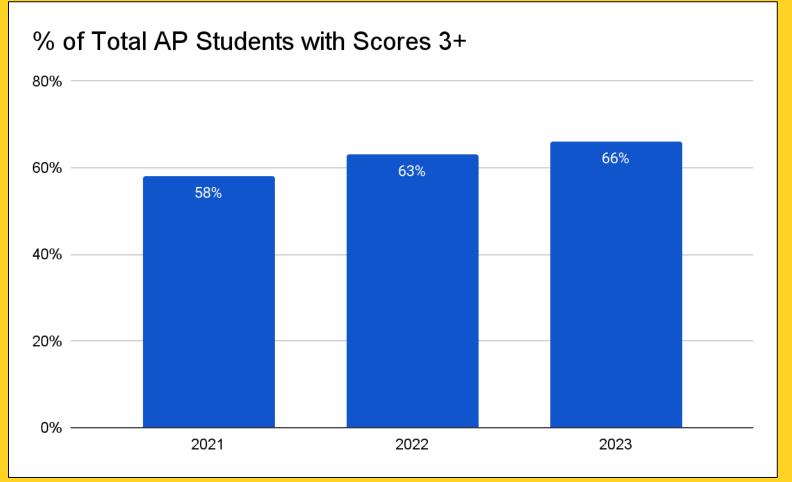
King's Fork High School 3 Year Score Summary (3+)



Lakeland High School 3 Year Score Summary (3+)



Nansemond River High School 3 Year Score Summary (3+)



Advanced Placement Courses Offered 2023-2024

Course	KFHS	LHS	NRHS
AP World History	\checkmark	✓	✓
AP Biology		\checkmark	\checkmark
AP Calculus AB	✓	✓	\checkmark
AP Chemistry		\checkmark	V
AP Government & Politics	✓	✓	✓
AP Language and Composition	✓	✓	✓
AP Physics		✓	✓

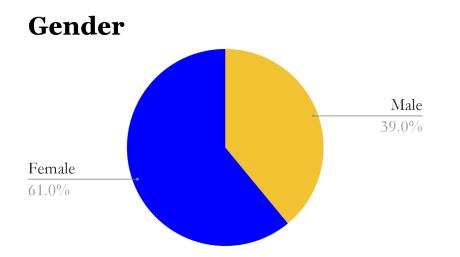
Advanced Placement Courses Offered 2023-2024

Course	KFHS	LHS	NRHS
AP Psychology	✓	✓	✓
AP Statistics	✓	✓	✓
AP US History	✓	✓	✓
AP Computer Science Principles	✓		
AP Literature and Composition	✓	✓	✓
AP Art History			✓
AP Environmental Science			✓
AP European History	✓		

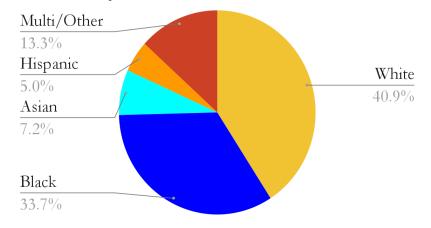
Virtual Virginia and Face-to-Face Enrollment 23-24

KF	HS	Lŀ	IS	NR	HS
VVA	F2F	VVA	F2F	VVA	F2F
9	97	12	92	36	224

Advanced Placement Test Takers



Ethnicity



College Board Recognition

*AP Scholars With Honor (Score average of 3.25 on all AP Exams and 3 or higher on 4 or more exams)

*AP Scholars (Score 3 or higher on 3 or more AP Exams)

School	AP Scholars With Honors	AP Scholars
KFHS		2
LHS	1	6
NRHS	4	9

Areas of Focus for Advanced Placement

- Continued growth of advanced high school offerings, including expanded enrollment in college-level courses
- Equity in gifted services and advanced instruction
 - Professional development on identification of students from underrepresented populations
 - Promotion of AP and dual enrollment courses to students from underrepresented populations (to include ELL students)
 - Utilize PSAT AP Potential Letters for all 10th grade students
 - Career Insights from College Board to promote courses that align with careers
- Professional development on equity and access from College Board for counselors, administrators and new teachers (November 2023)

College Board Recognition

6 Lakeland students earned Academic Honors from College Board's National Recognition Program:

- Jaidon Medina (NRSTA)
- Janelle Wilson (NAARA)
- Lavony Russell (NAARA)
- Lotus McConnell (NRSTA) & Big Future Ambassador
- Noah Jache (NRSTA)

Award Key: National African American Recognition Award (NAARA), National Hispanic Recognition Award (NHRA), National Rural and Small Town Award (NRSTA).

Dual Enrollment

2022-2023 School Year:

- 24 King's Fork High School
- 44 Lakeland
- 68 Nansemond River

Total 136 students



COMMUNITY COLLEGE

2023-2024 School Year:

- 16 King's Fork High School
- 41 Lakeland
- 61 Nansemond River
- 78 CCAP (Early Childhood, Welding,

EMT)

Total 196 students



#SPSCreatesAchievers

Questions



Suffolk Public Schools



#SPSCreatesAchievers

Gifted & Advanced Instruction Update

November 9, 2023

Suffolk Public Schools

